

Technical Data Green Products

Data Sheet N1203, Rev. -

241NQ035-1/241NQ040-1/241NQ045-1 SCHOTTKY RECTIFIER

Applications:

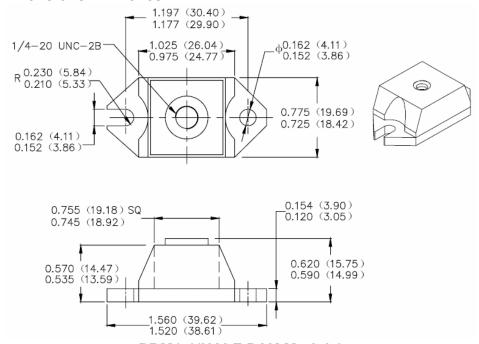
• Switching power supply • Converters • Free-Wheeling diodes • Reverse battery protection

Features:

- 175°C T_J operation
- Unique high power, Half-Pak module
- Replaces three parallel DO-5'S
- Easier to mount and lower profile than DO-5'S
- High purity, high temperature epoxy encapsulation for enhanced mechanical strength and moisture resistance
- Very low forward voltage drop
- High frequency operation
- Guard ring for enhanced ruggedness and long term reliability
- This is a Pb Free Device
- All SMC parts are traceable to the wafer lot
- · Additional testing can be offered upon request



Mechanical Dimensions: In Inches / mm



PRM1-1(HALF PAK Module)

MARKING, MOLDING RESIN

Marking for 241NQ035-1, 1st row SS YYWWL, 2nd row 241NQ035-1 Where YY is the manufacture year WW is the manufacture week code L is the wafer's Lot Number Molding resin

Epoxy resin UL:94V-0

[•] Weiqi Street, Airport Development Zone, Jiangning District, Nanjing, China 211113 🗏 (86) 25-87123907 •

[•] FAX (86) 25-87123900 • World Wide Web Site - http://www.sangdest.com.cn • E-Mail Address - sales@ sangdest.com.cn •



Technical Data Data Sheet N1203, Rev. -

Green Products

Maximum Ratings:

Characteristics	Symbol	Condition	Max.		Units
Peak Inverse Voltage	V_{RWM}	-	35 241NQ035-1		V
			40	241NQ040-1	
			45	241NQ045-1	
Max. Average Forward Current	I _{F(AV)}	50% duty cycle @T _C =130°C, rectangular wave form	240		Α
Max. Peak One Cycle Non- Repetitive Surge Current (per leg)	I _{FSM}	8.3 ms, half Sine pulse		А	
Non-Repetitive Avalanche Energy	E _{AS}	T _J =25℃,I _{AS} =48A,L=0.28 mH		mJ	
Repetitive Avalanche Current	I _{AR}	Current decaying linearly to zero in 1 μ sec Frequency limited by T_J max. V_A =1.5 \times V_R typical	48		A

Electrical Characteristics:

Characteristics	Symbol	Condition	Max.	Units
Max. Forward Voltage Drop*	V_{F1}	@ 240A, Pulse, T_J = 25 °C@ 480A, Pulse, T_J = 25 °C	0.69 0.82	V
	V _{F2}	@ 240A, Pulse, T _J = 125 °C @ 480A, Pulse, T _J = 125 °C	0.59 0.72	V
Max. Reverse Current (per	I _{R1}	$@V_R$ = rated V_R T_J = 25 °C	20	mA
leg) *	I _{R2}	$@V_R = \text{rated } V_R T_J = 125 ^{\circ}\text{C}$	180	mA
Max. Junction Capacitance (per leg)	Ст	$@V_R = 5V, T_C = 25 °C$ $f_{SIG} = 1MHz$	10300	pF
Typical Series Inductance (per leg)	L _S	Measured lead to lead 5 mm from package body	5.0	nH
Max. Voltage Rate of Change	dv/dt	-	10,000	V/μs

Pulse Width < 300µs, Duty Cycle <2%

Thermal-Mechanical Specifications:

Characteristics	Symbol	Condition	Specific	Units		
Max. Junction Temperature	TJ	-	-55 to -	°C		
Max. Storage Temperature	T _{stg}	-	-55 to -	°C		
Maximum Thermal Resistance Junction to Case	$R_{ heta JC}$	DC operation	0.20		°C/W	
Typical Thermal Resistance, case to Heat Sink	$R_{ heta cs}$	Mounting surface, smooth and greased	0.15		°C/W	
Mounting Torque	Тм	Non-lubricated threads	Mounting Torque	23(min) 29(max)	- Kg-cm	
			Terminal Torque	35(min) 46(max)		
Approximate Weight	wt	-	25.0	g		
Case Style	PRM1-1					

Weiqi Street, Airport Development Zone, Jiangning District, Nanjing, China 211113 ■ (86) 25-87123907 •
 FAX (86) 25-87123900 • World Wide Web Site - http://www.sangdest.com.cn • E-Mail Address - sales@ sangdest.com.cn •

Technical Data Data Sheet N1203, Rev. -

0.2

0.3

0.4

0.5

Forward Voltage Drop - V_F (V)

0.6

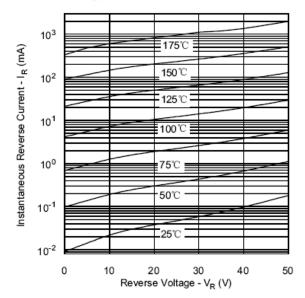
0.7


0.8

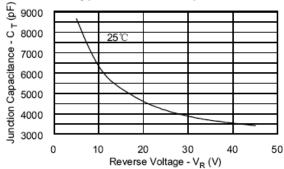
Green Products

Typical Forward Characteristics 175°C 175°C 125°C 25°C

Typical Reverse Characteristics







[•] Weiqi Street, Airport Development Zone, Jiangning District, Nanjing, China 211113 🗏 (86) 25-87123907 •

[•] FAX (86) 25-87123900 • World Wide Web Site - http://www.sangdest.com.cn • E-Mail Address - sales@ sangdest.com.cn •



241NQ...-1 SERIES

Technical Data
Data Sheet N1203. Rev. -

Green Products

DISCLAIMER:

- 1- The information given herein, including the specifications and dimensions, is subject to change without prior notice to improve product characteristics. Before ordering, purchasers are advised to contact the SMC Sangdest Microelectronics (Nanjing) Co., Ltd sales department for the latest version of the datasheet(s).
- 2- in cases where extremely high reliability is required (such as use in nuclear power control, aerospace and aviation, traffic equipment, medical equipment, and safety equipment), safety should be ensured by using semiconductor devices that feature assured safety or by means of users' fail-safe precautions or other arrangement.
- 3- In no event shall SMC Sangdest Microelectronics (Nanjing) Co., Ltd be liable for any damages that may result from an accident or any other cause during operation of the user's units according to the datasheet(s). SMC Sangdest Microelectronics (Nanjing) Co., Ltd assumes no responsibility for any intellectual property claims or any other problems that may result from applications of information, products or circuits described in the datasheets.
- .
 4- In no event shall SMC Sangdest Microelectronics (Nanjing) Co., Ltd be liable for any failure in a semiconductor device or any secondary damage resulting from use at a value exceeding the absolute maximum rating.
- 5- No license is granted by the datasheet(s) under any patents or other rights of any third party or SMC Sangdest Microelectronics (Nanjing) Co., Ltd.
- 6- The datasheet(s) may not be reproduced or duplicated, in any form, in whole or part, without the expressed written permission of SMC Sangdest Microelectronics (Nanjing) Co., Ltd.
- 7- The products (technologies) described in the datasheet(s) are not to be provided to any party whose purpose in their application will hinder maintenance of international peace and safety nor are they to be applied to that purpose by their direct purchasers or any third party. When exporting these products (technologies), the necessary procedures are to be taken in accordance with related laws and regulations..

[•] FAX (86) 25-87123900 • World Wide Web Site - http://www.sangdest.com.cn • E-Mail Address - sales@ sangdest.com.cn •