





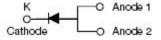
# **MBR1560S SCHOTTKY RECTIFIER**



#### **Features**

- Designed as Bypass Diodes for Solar Panels
- High Forward Surge Capability
- Ultra Low Forward Voltage Drop
- Excellent High Temperature Stability
- Terminals finish: 100% Pure Tin
- This is a Halogen Free Device
- All SMC parts are traceable to the wafer lot
- Additional testing can be offered upon request

## **Circuit Diagram**



## **Applications**

- Switching power supply
- Converters
- Free-Wheeling diodes
- Reverse battery protection

# Maximum Ratings(T<sub>C</sub> =25°C unless otherwise specified)

Characteristics	Symbol	Condition	Max.	Units
Peak Repetitive Reverse Voltage Working Peak Reverse Voltage DC Blocking Voltage	$egin{array}{c} V_{RRM} \ V_{R} \end{array}$	-	60	V
Average Rectified Forward Current	I <sub>F (AV)</sub>	Tc=119°C, In DC	15	Α
Peak One Cycle Non-Repetitive Surge Current	I <sub>FSM</sub>	8.3ms, Half Sine pulse	250	А

#### **Electrical Characteristics:**

Characteristics	Symbol	Condition	Тур.	Max.	Units
Forward Voltage Drop *	$V_{F1}$	@ 15A, Pulse, T <sub>J</sub> = 25 °C	0.57	0.59	V
	V <sub>F2</sub>	@ 15A, Pulse, T <sub>J</sub> = 125 °C	0.52	-	V
Reverse Current*	I <sub>R1</sub>	$@V_R = \text{rated } V_R$ $T_J = 25  ^{\circ}\text{C}$	0.03	0.2	mA
	I <sub>R2</sub>	$@V_R = \text{rated } V_R$ $T_J = 125  ^{\circ}\text{C}$	20	-	mA
Junction Capacitance	Cj	@V <sub>R</sub> = 5.0 V, Tc=25℃ f <sub>SIG</sub> = 1MHz	650	850	pF

<sup>\*</sup> Pulse width < 300  $\mu$ s, duty cycle < 2%

- China Germany Korea Singapore United States
  - http://www.smc-diodes.com sales@ smc-diodes.com •



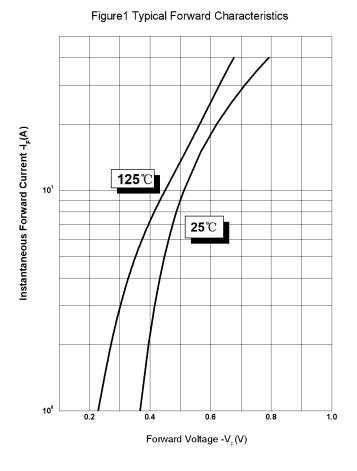


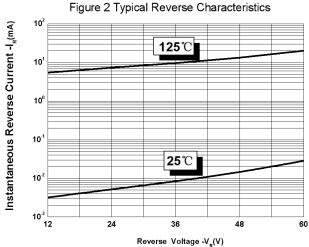


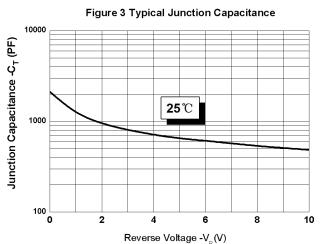
## **Thermal-Mechanical Specifications:**

Characteristics	Symbol	Condition	Specification	Units
Junction Temperature	TJ	-	-55 to +150	°C
Storage Temperature	T <sub>stg</sub>	-	-55 to +150	°C
Typical Thermal Resistance Junction to Case	R <sub>0</sub> JC	-	3.5	°C/W
Typical Thermal Resistance Junction to Ambient	$R_{\theta JA}$		70	°C/W
Approximate Weight	wt	-	0.08	g

# **Ratings and Characteristics Curves**







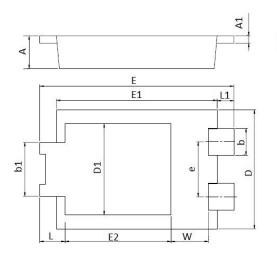
- China Germany Korea Singapore United States
  - http://www.smc-diodes.com sales@ smc-diodes.com •

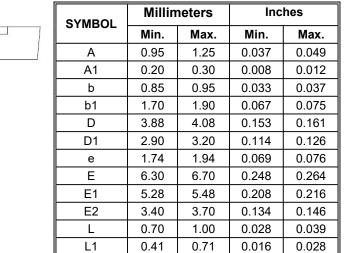






## **Mechanical Dimensions TO-277B**





1.40

1.10

0.043

0.055

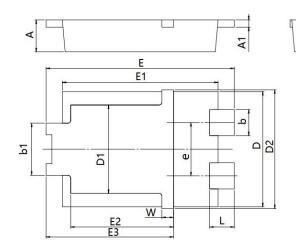
W







# **Mechanical Dimensions TO-277B(New)**



SYMBOL Millimeters		Inches		
STIVIBUL	Min.	Max.	Min.	Max.
Α	0.95	1.25	0.037	0.049
A1	0.20	0.30	0.008	0.012
b	0.85	0.95	0.033	0.037
b1	1.70	1.90	0.067	0.075
D	3.88	4.08	0.153	0.161
D1	2.90	3.20	0.114	0.126
D2	4.25	-	0.167	-
е	1.74	1.94	0.069	0.076
Е	6.30	6.70	0.248	0.264
E1	5.28	5.48	0.208	0.216
E2	3.40	3.70	0.134	0.146
E3	4.20	4.60	0.165	0.181
Ĺ	0.65	1.05	0.025	0.041
W	0.25	0.55	0.010	0.022

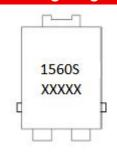
Notes: New Mechanical Dimensions is performed from date code 2236X.

# **Ordering Information**

Device	Package	Shipping
MBR1560S	TO-277B(Pb-Free)	5000pcs/ reel
MBR1560STR	TO-277B(Pb-Free)	5000pcs/ reel

For information on tape and reel specifications, including part orientation and tape sizes, please refer to our tape and reel packaging specification.

#### **Marking Diagram**



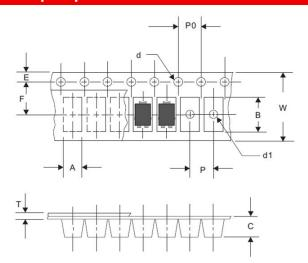
Where XXXXX is YYWWL

15 = Forward Current (15A) 60 = Reverse Voltage (60V) S = Package type YY = Year WW = Week L = Lot Number

Cautions: Molding resin

Epoxy resin UL:94V-0

## **Carrier Tape Specification TO-277B**



SYMBOL	Millimeters		
	Min.	Max.	
Α	4.28	4.48	
В	6.80	7.10	
С	1.30	1.50	
d	1.40	1.60	
d1	-	1.50	
E	1.65	1.85	
F	5.40	5.60	
Р	7.90	8.10	
P0	3.90	4.10	
T	0.24	0.44	
W	11.70	12.30	

- China Germany Korea Singapore United States
  - http://www.smc-diodes.com sales@ smc-diodes.com •







#### **DISCLAIMER:**

- 1- The information given herein, including the specifications and dimensions, is subject to change without prior notice to improve product characteristics. Before ordering, purchasers are advised to contact the SMC Diode Solutions sales department for the latest version of the datasheet(s).
- 2- In cases where extremely high reliability is required (such as use in nuclear power control, aerospace and aviation, traffic equipment, medical equipment, and safety equipment), safety should be ensured by using semiconductor devices that feature assured safety or by means of users' fail-safe precautions or other arrangement.
- 3- In no event shall SMC Diode Solutions be liable for any damages that may result from an accident or any other cause during operation of the user's units according to the datasheet(s). SMC Diode Solution assumes no responsibility for any intellectual property claims or any other problems that may result from applications of information, products or circuits described in the datasheets.
- 4- In no event shall SMC Diode Solutions be liable for any failure in a semiconductor device or any secondary damage resulting from use at a value exceeding the absolute maximum rating.
- 5- No license is granted by the datasheet(s) under any patents or other rights of any third party or SMC Diode Solutions.
- 6- The datasheet(s) may not be reproduced or duplicated, in any form, in whole or part, without the expressed written permission of SMC Diode Solutions.
- 7- The products (technologies) described in the datasheet(s) are not to be provided to any party whose purpose in their application will hinder maintenance of international peace and safety nor are they to be applied to that purpose by their direct purchasers or any third party. When exporting these products (technologies), the necessary procedures are to be taken in accordance with related laws and regulations..