

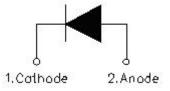
## SDUR2060W ULTRAFAST PLASTIC RECTIFIER

### **Applications:**

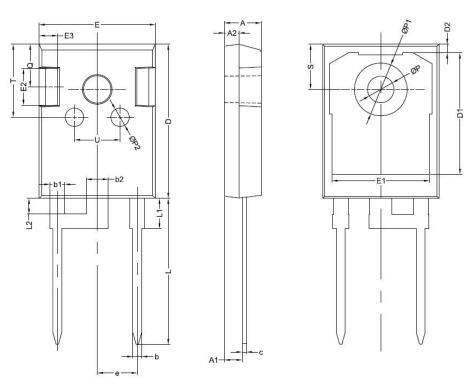
- Antiparallel diode for high frequency switching devices
- Anti saturation diode
- Snubber diode
- Free wheeling diode in converters and motor control circuits
- Rectifiers in switch mode power supplies (SMPS)
- Inductive heating and melting
- Uninterruptible power supplies (UPS)
- Ultrasonic cleaners and welders

#### Features:

- Ultra-Fast Switching
- High Current Capability
- Low Reverse Leakage Current
- High Surge Current Capability
- Plastic Material has UL Flammability Classification 94V-O
- This is a Pb Free Device
- All SMC parts are traceable to the wafer lot
- Additional testing can be offered upon request



## **Mechanical Dimensions: In mm**



SYMBOL	MIN. TYP		WAX.
Α	4.80	5.00	5.20
A A1	2.21	2.41	2.61
A2	1.90	2.00	2.10
b	1.10	1.20	1.35
b1		2.00	
b2		3.00	
С	0.55	0.60	0.75
D	20.80	21.00	21.20
c D D1 D2 E E1		16.55	
D2		1.20	
E	15.6	15.8	16.0
E1		13.30	
E2		5.00	
E3		2.50	
е		5.44	
L	19.42	19.92	20.42
L1		4.13	
e L L1 L2		2.15	
P P1	3.50	3.60	3.70
P1	-	-	7.40
P2		2.50	
Q		5.80	
P2 Q S T	6.05	6.15	6.25
Т		10.00	
U		6.20	

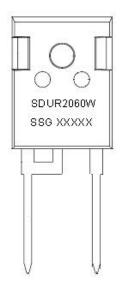
**TO-247AC** 

- China Germany Korea Singapore United States
  - http://www.smc-diodes.com sales@ smc-diodes.com •



**Green Products** 

## **Marking Diagram:**



Where XXXXX is YYWWL

SDUR = Device Type

20 = Forward Current (20A) 60 = Reverse Voltage (600V)

W = Configuration

 SSG
 = SSG

 YY
 = Year

 WW
 = Week

 L
 = Lot Number

Cautions: Molding resin

Epoxy resin UL:94V-0

### **Ordering Information:**

Device	Package	Shipping
SDUR2060W	TO-247AC (Pb-Free)	25pcs / tube

For information on tape and reel specifications, including part orientation and tape sizes, please refer to our Tape and Reel Packaging Specification.

### **Maximum Ratings:**

Characteristics	Symbol	Condition	Max.	Units
Peak Repetitive Reverse Voltage Working Peak Reverse Voltage DC Blocking Voltage	$egin{array}{c} V_{RRM} \ V_{RWM} \ \end{array}$	-	600	V
Average Forward Current	I <sub>F(AV)</sub>	50% duty cycle @Tc=100°C, rectangular wave form	20	Α
Peak One Cycle Non-Repetitive Surge Current (Per leg)	I <sub>FSM</sub>	8.3ms, Half Sine pulse	250	А

- China Germany Korea Singapore United States
  - http://www.smc-diodes.com sales@ smc-diodes.com •



Green Products

### **Electrical Characteristics:**

Characteristics	Symbol	Condition	Max.	Units
Forward Voltage Drop*	$V_{F1}$	@ 20A, Pulse, T <sub>J</sub> = 25°C	1.7	V
	$V_{F2}$	@ 20A, Pulse, T」= 125°C	1.5	V
	I <sub>R1</sub>	@V <sub>R</sub> = rated V <sub>R</sub>	5	μA
Reverse Current*		T <sub>J</sub> = 25°C		
	I <sub>R2</sub>	@V <sub>R</sub> = rated V <sub>R</sub>	1000	μΑ
		T <sub>J</sub> = 125°C		
Reverse Recovery Time	t <sub>rr</sub>	$I_F$ =500mA, $I_R$ =1A,and $I_m$ =250mA	50	ns

 $<sup>^*</sup>$  Pulse width < 300  $\mu$ s, duty cycle < 2%

# **Thermal-Mechanical Specifications:**

Characteristics	Symbol	Condition	Specification	Units
Junction Temperature	TJ	-	-55 to +175	°C
Storage Temperature	T <sub>stg</sub>	-	-55 to +150	°C
Typical Thermal Resistance Junction to Case	R <sub>θ</sub> JC	DC operation	4	°C/W
Approximate Weight	wt	-	6.7	g
Case Style		TO-247AC		

<sup>•</sup> http://www.smc-diodes.com - sales@ smc-diodes.com •





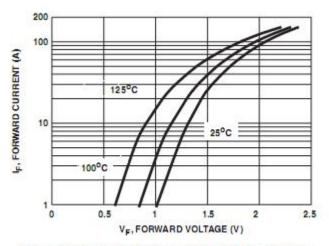


FIGURE 1. FORWARD CURRENT VS FORWARD VOLTAGE

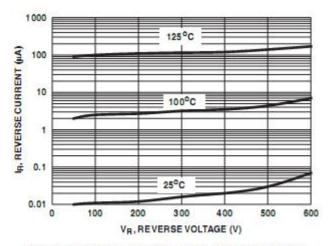


FIGURE 2. REVERSE CURRENT VS REVERSE VOLTAGE

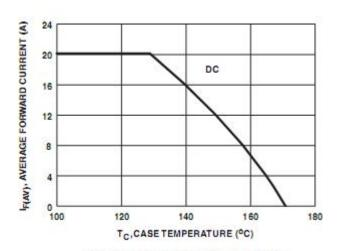


FIGURE 3.CURRENT DERATING CURVE

- China Germany Korea Singapore United States
  - http://www.smc-diodes.com sales@ smc-diodes.com •





**Green Products** 

#### DISCLAIMER:

- 1- The information given herein, including the specifications and dimensions, is subject to change without prior notice to improve product characteristics. Before ordering, purchasers are advised to contact the SMC Sangdest Microelectronics (Nanjing) Co., Ltd sales department for the latest version of the datasheet(s).
- 2- In cases where extremely high reliability is required (such as use in nuclear power control, aerospace and aviation, traffic equipment, medical equipment, and safety equipment), safety should be ensured by using semiconductor devices that feature assured safety or by means of users' fail-safe precautions or other arrangement.
- 3- In no event shall SMC Sangdest Microelectronics (Nanjing) Co., Ltd be liable for any damages that may result from an accident or any other cause during operation of the user's units according to the datasheet(s). SMC Sangdest Microelectronics (Nanjing) Co., Ltd assumes no responsibility for any intellectual property claims or any other problems that may result from applications of information, products or circuits described in the datasheets.
- 4- In no event shall SMC Sangdest Microelectronics (Nanjing) Co., Ltd be liable for any failure in a semiconductor device or any secondary damage resulting from use at a value exceeding the absolute maximum rating.
- 5- No license is granted by the datasheet(s) under any patents or other rights of any third party or SMC Sangdest Microelectronics (Nanjing) Co., Ltd.
- 6- The datasheet(s) may not be reproduced or duplicated, in any form, in whole or part, without the expressed written permission of SMC Sangdest Microelectronics (Nanjing) Co., Ltd.
- 7- The products (technologies) described in the datasheet(s) are not to be provided to any party whose purpose in their application will hinder maintenance of international peace and safety nor are they to be applied to that purpose by their direct purchasers or any third party. When exporting these products (technologies), the necessary procedures are to be taken in accordance with related laws and regulations..