


SDURB30Q60

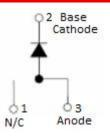
Technical Data Data Sheet N2184, Rev. -



SDURB30Q60 ULTRAFAST RECTIFIER



Circuit Diagram



Applications

- Antiparallel diode for high frequency switching devices
- Anti saturation diode
- Snubber diode
- Free wheeling diode in converters and motor control circuits
- Rectifiers in switch mode power supplies (SMPS)
- Inductive heating and melting
- Uninterruptible power supplies (UPS)
- Ultrasonic cleaners and welders

Features

- Ultra-Fast switching
- High current capability
- Low reverse leakage current
- High surge current capability
- This is a Pb free device
- All SMC parts are traceable to the wafer lot
- Additional testing can be offered upon request

Maximum Ratings:

Characteristics	Symbol	Condition	Max.	Units
Peak Repetitive Reverse Voltage Working Peak Reverse Voltage DC Blocking Voltage	V _{RRM} V _{RWM} V _R	-	600	V
Average Rectified Forward Current	I _{F (AV)}	50% duty cycle @Tc=70°C, rectangular wave form	30	А
Peak One Cycle Non-Repetitive Surge Current	I _{FSM}	8.3ms, Half Sine pulse	300	А

Electrical Characteristics:

Characteristics	Symbol	Condition	Тур.	Max.	Units
Forward Voltage Drop*	V _{F1}	@ 30A, Pulse, T _J = 25°C	1.56	1.80	V
Reverse Current*	I _{R1}	$@V_R = rated V_R, T_J = 25^{\circ}C$	0.02	10	uA
	I _{R2}	$@V_R = rated V_R, T_J = 125^{\circ}C$	0.006	1	mA
Reverse Recovery Time	trr	I⊧=500mA, I _R =1A,and I _{rm} =250mA	32	40	ns

* Pulse width < 300 μs, duty cycle < 2%

• China - Germany - Korea - Singapore - United States •

http://www.smc-diodes.com - sales@ smc-diodes.com -



Data Sheet N2184, Rev. -

Technical Data

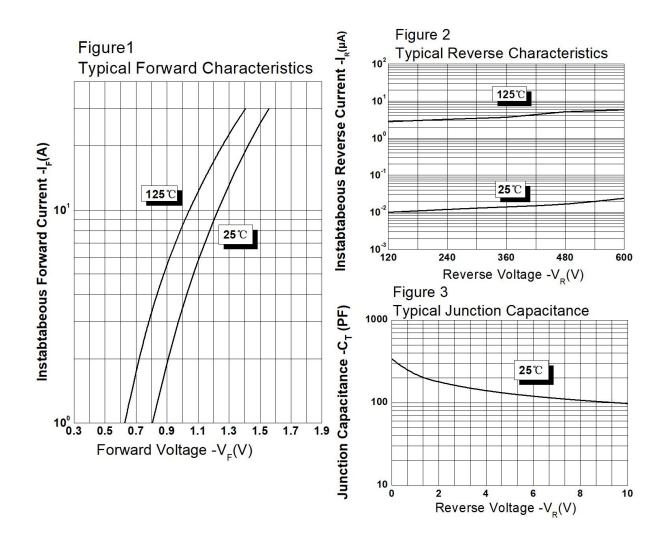
SDURB30Q60

RoHS 🗭

Thermal-Mechanical Specifications:

Characteristics	Symbol	Condition	Specification	Units
Junction Temperature	TJ	-	-55 to +150	°C
Storage Temperature	T _{stg}	-	-55 to +150	°C
Typical Thermal Resistance Junction to Ambient	$R_{ heta JA}$	DC operation	1.5	°C/W
Approximate Weight	wt	-	1.85	g
Case Style	D ² PAK			

Ratings and Characteristics Curves



China - Germany - Korea - Singapore - United States
http://www.smc-diodes.com - sales@ smc-diodes.com

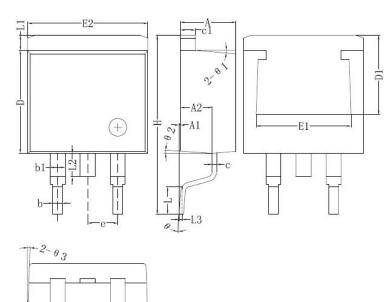


SDURB30Q60

Technical Data Data Sheet N2184, Rev. -



Mechanical Dimensions D²PAK



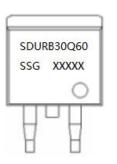
Symbol	Dimensions in millimeters			
Symbol	Min.	Typical	Max.	
Α	4.47	4.70	4.85	
A1	0	0.10	0.25	
A2	2.59	2.69	2.89	
b	0.71	0.81	0.96	
b1	1.17	1.27	1.37	
C	0.31	0.38	0.61	
c1	1.17	1.27	1.37	
D	8.50	8.70	8.90	
D1	6.40			
E	10.01	10.16	10.31	
E1	7.6			
E2	9.98	10.08	10.31	
е		2.54		
Н	14.6	15.1	15.6	
L	2.00	2.30	2.74	
L1	1.12	1.27	1.42	
L2	1.30		2.20	
L3		0.25BSC		
е	0	-	8°	
e1		5°		
e2		4 °		
e3		4 °		

Ordering Information

Device	Package	Shipping
SDURB30Q60	D ² PAK	800pcs / reel
SDURB30Q60TR	D ² PAK	800pcs / reel

For information on tape and reel specifications, including part orientation and tape sizes, please refer to our tape and reel packaging specification.

Marking Diagram



Where XXXXX is YYWWL

SDUR

В

30

Q

60

YΥ

L

WW

SSG

= Device Type

= Package type = Forward Current (30A)

= Q

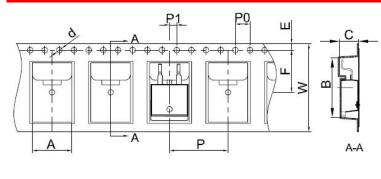
= Reverse Voltage(600V)

- = SSG = Year
- = Week

= Lot Number

Cautions: Molding resin Epoxy resin UL:94V-0

Carrier Tape Specification D²PAK



SVMPOI	Millimeters		
SYMBOL	Min.	Max.	
А	10.70	10.90	
В	16.03	16.23	
С	5.11	5.31	
d	1.45	1.65	
E	1.65	1.85	
F	11.40	11.60	
P0	3.90	4.10	
Р	15.90	16.10	
P1	1.90	2.10	
W	23.90	24.30	

• China - Germany - Korea - Singapore - United States •

• http://www.smc-diodes.com - sales@ smc-diodes.com •



Technical Data Data Sheet N2184, Rev. -

SDURB30Q60



DISCLAIMER:

1- The information given herein, including the specifications and dimensions, is subject to change without prior notice to improve product characteristics. Before ordering, purchasers are advised to contact the SMC Diode Solutions sales department for the latest version of the datasheet(s).

2- In cases where extremely high reliability is required (such as use in nuclear power control, aerospace and aviation, traffic equipment, medical equipment, and safety equipment), safety should be ensured by using semiconductor devices that feature assured safety or by means of users' fail-safe precautions or other arrangement.

3- In no event shall SMC Diode Solutions be liable for any damages that may result from an accident or any other cause during operation of the user's units according to the datasheet(s). SMC Diode Solution assumes no responsibility for any intellectual property claims or any other problems that may result from applications of information, products or circuits described in the datasheets.

4- In no event shall SMC Diode Solutions be liable for any failure in a semiconductor device or any secondary damage resulting from use at a value exceeding the absolute maximum rating.

5- No license is granted by the datasheet(s) under any patents or other rights of any third party or SMC Diode Solutions.

6- The datasheet(s) may not be reproduced or duplicated, in any form, in whole or part, without the expressed written permission of SMC Diode Solutions.

7- The products (technologies) described in the datasheet(s) are not to be provided to any party whose purpose in their application will hinder maintenance of international peace and safety nor are they to be applied to that purpose by their direct purchasers or any third party. When exporting these products (technologies), the necessary procedures are to be taken in accordance with related laws and regulations..

http://www.smc-diodes.com - sales@ smc-diodes.com -