

Technical Data Data Sheet N0265, Rev. C **Green Products**

STB40100C SCHOTTKY RECTIFIER

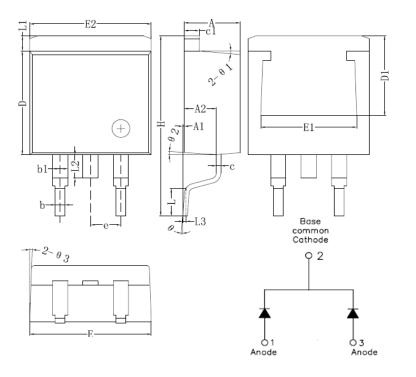
Applications:

- Switching power supply
- Converters
- Free-Wheeling diodes
- Reverse battery protection

Features:

- 150 °C TJ operation
- Center tap configuration
- Ultralow forward voltage drop
- High purity, high temperature epoxy encapsulation for enhanced mechanical strength and moisture resistance
- High frequency operation
- Guard ring for enhanced ruggedness and long term reliability
- This is a Pb Free Device
- All SMC parts are traceable to the wafer lot
- Additional testing can be offered upon request

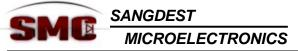
Mechanical Dimensions: In mm



Symbol	D	Dimensions in			
	millimeters				
	Min.	Typical	Max.		
Α	4.55	4.70	4.85		
A1	0	0.10	0.25		
A2	2.59	2.69	2.89		
b	0.71	0.81	0.96		
b1		1.27			
С	0.36	0.38	0.61		
c1	1.17	1.27	1.37		
D	8.55	8.70	8.85		
D1	6.40				
E	10.01	10.16	10.31		
E1	7.6				
E2	9.98	10.08	10.18		
е		2.54			
Н	14.6	15.1	15.6		
L	2.00	2.30	2.70		
L1	1.17	1.27	1.40		
L2			2.20		
L3		0.25BSC			
е	0	-	8°		
e1		5°			
e2		4°			
e3		4°			

$D^2 PAK$

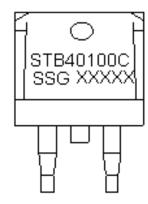
Weiqi Street, Airport Development Zone, Jiangning District, Nanjing, China 211113 [86) 25-87123907
 FAX (86) 25-87123900
 World Wide Web Site - http://www.sangdest.com.cn
 E-Mail Address - sales@ sangdest.com.cn



Technical Data Data Sheet N0265, Rev. C

Green Products

Marking Diagram:



Where XXXXX is YYWWL

S T B 40 100 C SSG YY	 Device Type Ultralow VF Package type Forward Current (40A) Reverse Voltage (100V) Configuration SSG Year
WW	= Week
L	= Lot Number

Cautions: Molding resin Epoxy resin UL:94V-0

Ordering Information:

Device	Package	Shipping
STB40100C	D ² PAK	800pcc / rool
	(Pb-Free)	800pcs / reel

For information on tape and reel specifications, including part orientation and tape sizes, please refer to our Tape and Reel Packaging Specification.

Maximum Ratings:

Characteristics	Symbol	Condition	Max.	Units
Peak Inverse Voltage	V _{RWM}	-	100	V
Average Forward Current	I _{F(AV)}	50% duty cycle @T _C =105 °C rectangular wave form	40	А
Peak One Cycle Non- Repetitive Surge Current (per leg)	I _{FSM}	8.3 ms, half Sine pulse	300	А



Technical Data Data Sheet N0265, Rev. C **Green Products**

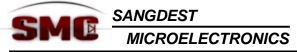
Electrical Characteristics:

Characteristics	Symbol	Condition	Тур.	Max.	Units
Forward Voltage Drop (per		@ 5A, Pulse, T _J = 25 °C	0.47	-	
leg)*	V _{F1}	@ 10A, Pulse, T _J = 25 °C	0.54	-	V
		@ 20A, Pulse, T _J = 25 °C	0.68	0.75	
		@ 5A, Pulse, T _J = 125 °C	0.38	-	
	V _{F2}	@ 10A, Pulse, T _J = 125 °C	0.51	-	V
		@ 20A, Pulse, T _J = 125 °C	0.64	0.70	
Reverse Current at DC		@V _R = 70V,T _J = 25 °C	0.012	-	
condition (per leg)	I _{R1}	@V _R = 100V,T _J = 25 °C	0.030	1	mA
Reverse Current (per leg) *		@V _R = 70V,T _J = 125 °C	10	-	mA
	I _{R2}	@V _R = 100V,T _J = 125 °C	15	75	mA
Junction Capacitance (per leg)	CT	@V _R = 5V, T _C = 25 °C f _{SIG} = 1MHz	845	-	pF

* Pulse Width < 300µs, Duty Cycle <2%

Thermal-Mechanical Specifications:

Characteristics	Symbol	Condition	Specification	Units
Junction Temperature	TJ	-	-55 to +150	°C
Storage Temperature	T _{stg}	-	-55 to +150	°C
Maximum Thermal Resistance Junction to Case (per leg)	$R_{ ext{ heta}JC}$	DC operation	2.0	°C/W
Approximate Weight	wt	-	1.85	g
Case Style		D ² PAK		



Technical Data Data Sheet N0265, Rev. C **Green Products**

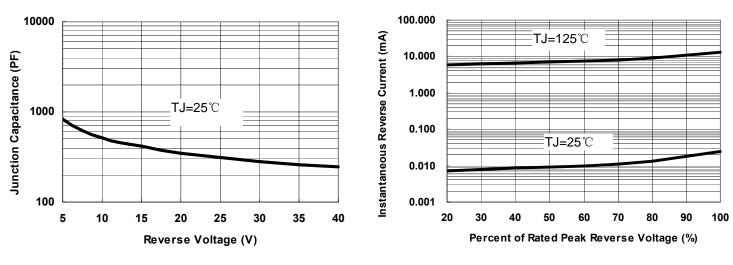


Fig.1-Typical Junction Capacitance

Fig.2-Typical Reverse Characteristics

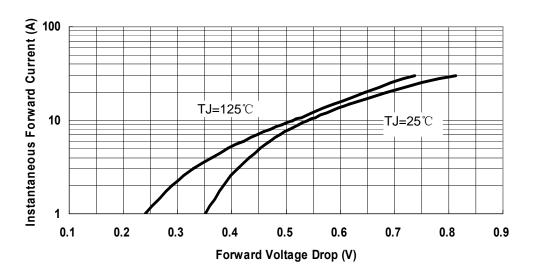



Fig.3-Typical Instantaneous Forward Voltage Characteristics

Weiqi Street, Airport Development Zone, Jiangning District, Nanjing, China 211113 (86) 25-87123907 •
 FAX (86) 25-87123900 • World Wide Web Site - http://www.sangdest.com.cn • E-Mail Address - sales@ sangdest.com.cn •



Technical Data Data Sheet N0265, Rev. C

Green Products

DISCLAIMER:

1- The information given herein, including the specifications and dimensions, is subject to change without prior notice to improve product characteristics. Before ordering, purchasers are advised to contact the SMC - Sangdest Microelectronics (Nanjing) Co., Ltd sales department for the latest version of the datasheet(s).

2- In cases where extremely high reliability is required (such as use in nuclear power control, aerospace and aviation, traffic equipment, medical equipment, and safety equipment), safety should be ensured by using semiconductor devices that feature assured safety or by means of users' fail-safe precautions or other arrangement.

3- In no event shall SMC - Sangdest Microelectronics (Nanjing) Co., Ltd be liable for any damages that may result from an accident or any other cause during operation of the user's units according to the datasheet(s). SMC - Sangdest Microelectronics (Nanjing) Co., Ltd assumes no responsibility for any intellectual property claims or any other problems that may result from applications of information, products or circuits described in the datasheets.

⁴- In no event shall SMC - Sangdest Microelectronics (Nanjing) Co., Ltd be liable for any failure in a semiconductor device or any secondary damage resulting from use at a value exceeding the absolute maximum rating.

5- No license is granted by the datasheet(s) under any patents or other rights of any third party or SMC - Sangdest Microelectronics (Nanjing) Co., Ltd.

6- The datasheet(s) may not be reproduced or duplicated, in any form, in whole or part, without the expressed written permission of SMC - Sangdest Microelectronics (Nanjing) Co., Ltd.

7- The products (technologies) described in the datasheet(s) are not to be provided to any party whose purpose in their application will hinder maintenance of international peace and safety nor are they to be applied to that purpose by their direct purchasers or any third party. When exporting these products (technologies), the necessary procedures are to be taken in accordance with related laws and regulations.