

Technical Data Data Sheet N1752, Rev. - **Green Products**

UG4KB05-UG4KB100

Single-Phase 4.0A Glass Passivated Bridge Rectifier

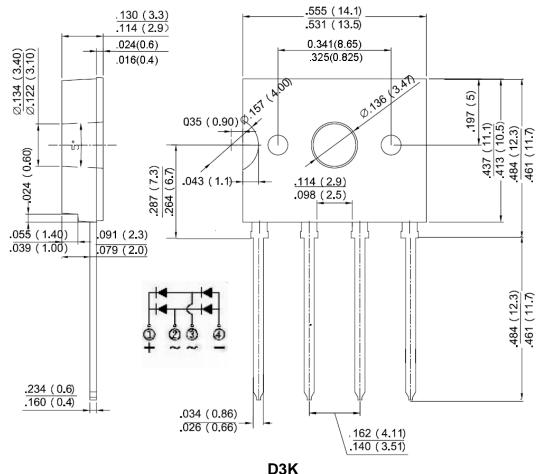
Features:

- · Glass passivated die construction
- Low forward voltage drop
- High current capability
- High surge current capability
- Designed for surface mount application
- Plastic material-UL flammability 94V-0

Mechanical Data:

- Case: D3K, Molded plastic
- Terminals: Plated leads solderable per MIL-STD-202, Method 208
- Polarity: as marked on caseMounting Position: Any
- Marking: Type Number
- Lead Free: For RoHS / Lead Free Version

Mechanical Dimensions: In Inches/mm



- China Germany Korea Singapore United States
 - http://www.smc-diodes.com sales@ smc-diodes.com •





Technical Data Data Sheet N1752, Rev. - **Green Products**

Maximum Ratings and Electrical Characteristics

Rating at 25°C ambient temperature unless otherwise specified. Single Phase, half wave, 60Hz, resistive or inductive load. For capacitive load, derate current by 20%.

Type Number	Symbol	UG4K B05	UG4K B10	UG4K B20	UG4K B40	UG4K B60	UG4K B80	UG4K B100	Unit
Peak Repetitive Reverse Voltage Working Peak Reverse Voltage DC Blocking Voltage	$egin{array}{c} V_{RRM} \ V_{RWM} \ V_{DC} \end{array}$	50	100	200	400	600	800	1000	V
RMS Reverse Voltage	V_{RMS}	35	70	140	280	420	560	700	V
Average Rectified Without heat sink $@T_A = 30^{\circ}C$ Output Current With heat sink $@T_A = 140^{\circ}C$	Io	2.0 4.0							Α
Non-Repetitive Peak Forward Surge Current 8.3ms Single half sine-wave superimposed on rated load (JEDEC Method)	I _{FSM}	120							Α
Forward Voltage (per element) @I _F =4.0A	V _F	1.1							V
Peak Reverse Current @T _A = 25°C At Rated DC Blocking Voltage @T _A = 125°C	I _R	5.0 500							μA
Typical Junction Capacitance(per leg) (Note 2)	CJ	21							pF
Typical Thermal Resistance (per leg) (Note 1)	$R_{ heta JA} \ R_{ heta JL}$	55 15							°C/W
Operating and Storage Temperature Range	T _J , T _{STG}	-55 to +150							°C

Note: 1. Mounted on glass epoxy PC board with 1.3mm² solder pad. 2. Measured at 1.0 MHz and applied reverse voltage of 4.0V D.C.





Technical Data Data Sheet N1752, Rev. -

Green Products



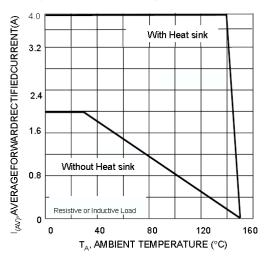


Fig. 3 Maximum Peak Forward Surge Current (per leg)

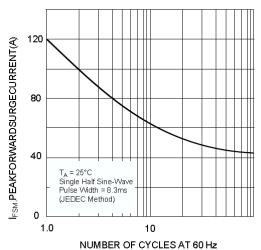
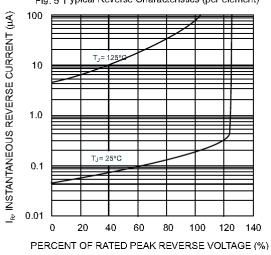


Fig. 5 T ypical Reverse Characteristics (per element)



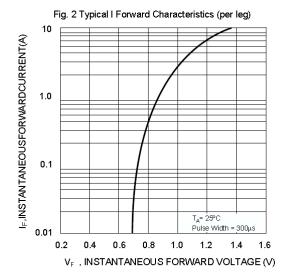
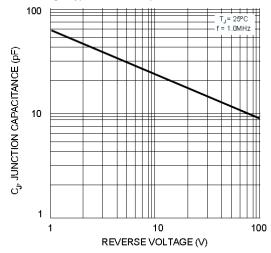


Fig.4 Typical Junction Capacitance Per Diode



- China Germany Korea Singapore United States
 - http://www.smc-diodes.com sales@ smc-diodes.com •



UG4KB05-UG4KB100

Technical Data Data Sheet N1752, Rev. - **Green Products**

DISCLAIMER

- 1- The information given herein, including the specifications and dimensions, is subject to change without prior notice to improve product characteristics. Before ordering, purchasers are advised to contact the SMC Sangdest Microelectronics (Nanjing) Co., Ltd sales department for the latest version of the datasheet(s).
- 2- in cases where extremely high reliability is required (such as use in nuclear power control, aerospace and aviation, traffic equipment, medical equipment, and safety equipment), safety should be ensured by using semiconductor devices that feature assured safety or by means of users' fail-safe precautions or other arrangement.
- 3- In no event shall SMC Sangdest Microelectronics (Nanjing) Co., Ltd be liable for any damages that may result from an accident or any other cause during operation of the user's units according to the datasheet(s). SMC Sangdest Microelectronics (Nanjing) Co., Ltd assumes no responsibility for any intellectual property claims or any other problems that may result from applications of information, products or circuits described in the datasheets.
- 4- In no event shall SMC Sangdest Microelectronics (Nanjing) Co., Ltd be liable for any failure in a semiconductor device or any secondary damage resulting from use at a value exceeding the absolute maximum rating.
- 5- No license is granted by the datasheet(s) under any patents or other rights of any third party or SMC Sangdest Microelectronics (Nanjing) Co., Ltd.
- 6- The datasheet(s) may not be reproduced or duplicated, in any form, in whole or part, without the expressed written permission of SMC Sangdest Microelectronics (Nanjing) Co., Ltd.
- 7- The products (technologies) described in the datasheet(s) are not to be provided to any party whose purpose in their application will hinder maintenance of international peace and safety nor are they to be applied to that purpose by their direct purchasers or any third party. When exporting these products (technologies), the necessary procedures are to be taken in accordance with related laws and regulations..