

Data Sheet N1065, Rev. A

10TQ035/S 10TQ040/S 10TQ045/S



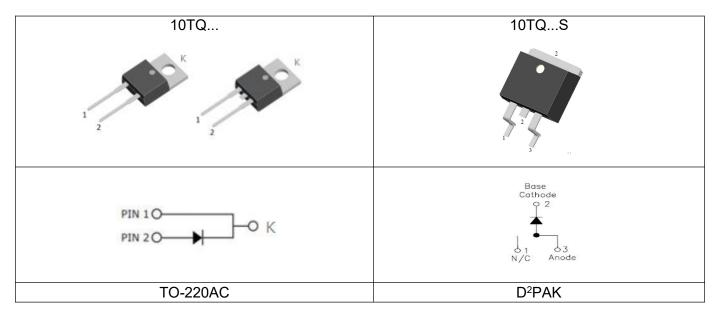
10TQ035/S 10TQ040/S 10TQ045/S SCHOTTKY RECTIFIER

Features

- 175℃ T_J operation
- High purity, high temperature epoxy encapsulation for enhanced mechanical strength and moisture resistance
- Low forward voltage drop
- High frequency operation
- Guard ring for enhanced ruggedness and long term reliability
- Terminals finish: Tin Lead-free plated
- This is a Pb Free Device
- All SMC parts are traceable to the wafer lot
- Additional testing can be offered upon request

Applications

- Switching power supply
- Redundant power subsystems
- Converters
- Free-Wheeling diodes
- Reverse battery protection



Maximum Ratings@Tc=25°C unless otherwise specified

Characteristics	Symbol	Condition		Max.	Units
Peak Repetitive Reverse Voltage	V _{RRM}	-	35	10TQ035	
Working Peak Reverse Voltage	VRWM		40	10TQ040	V
DC Blocking Voltage	VR		45	10TQ045	
Average Rectified Forward Current	I _{F (AV)}	50% duty cycle @Tc=116°C, rectangular wave form		10	А
Peak One Cycle Non-Repetitive Surge Current	I _{FSM}	8.3ms, Half Sine pulse		330	А
Non-Repetitive Avalanche Energy	E _{AS}	TJ=25℃,I _{AS} =2A,L=6.5mH		13	mJ
Repetitive Avalanche Current	lar	Current decaying linearly to zero in 1 μ sec Frequency limited by T _J max.V _A =1.5×V _R typical		2	A

• China - Germany - Korea - Singapore - United States •

http://www.smc-diodes.com - sales@ smc-diodes.com -



Electrical Characteristics:

Characteristics	Symbol	Condition	Тур.	Max.	Units
Forward Voltage Drop*	V _{F1}	@ 10A, Pulse, TJ = 25 °C @ 20A, Pulse, TJ = 25 °C	0.50 0.60	0.57 0.70	V
	V _{F2}	@ 10A, Pulse, T」 = 125 °C @ 20A, Pulse, T」 = 125 °C	0.43 0.56	0.49 0.61	V
Reverse Current *	I _{R1}	@V _R = rated V _R T _J = 25 ℃	0.04	2.0	mA
	I _{R2}	@V _R = rated V _R T _J = 125 ℃	21	50	mA
Junction Capacitance	CT	@V _R = 5V, T _C = 25 ℃ fsig = 1MHz	510	900	pF
Series Inductance	Ls	Measured lead to lead 5 mm from package body	8.0	-	nH
Voltage Rate of Change	dv/dt	-	-	10,000	V/µs

 $^{\ast}\,$ Pulse width < 300 $\mu s,\,$ duty cycle < 2%

Thermal-Mechanical Specifications:

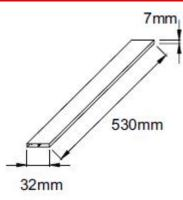
Characteristics	Symbol	Condition	Specification	Units
Junction Temperature	TJ	-	-55 to +175	°C
Storage Temperature	T _{stg}	-	-55 to +175	°C
Typical Thermal Resistance Junction to Case	R _{0JC}	DC operation	2.0	°C/W
Typical Thermal Resistance Case to Heat Sink	R _{ecs}	Mounting surface, smooth and greased(only for TO-220)	0.50	°C/W
Case Style	TO-220AC D ² PAK			

Tube Specification

Device	Package	Weight	Shipping
10TQ	TO-220AC	1.8g	50pcs / tube
10TQS	D ² PAK	1.85g	800pcs / reel

For information on tape and reel specifications, including part orientation and tape sizes, please refer to our tape and reel packaging specification.





• http://www.smc-diodes.com - sales@ smc-diodes.com •

10TQ035/S 10TQ040/S 10TQ045/S

RoHS 🗭

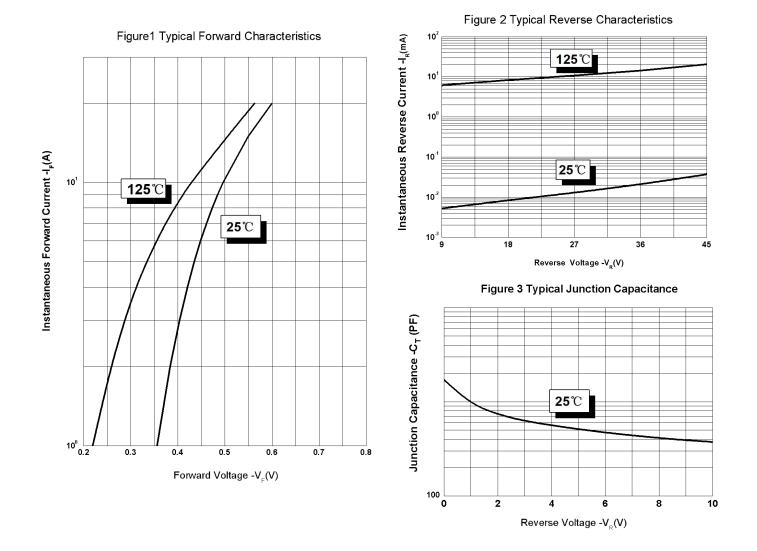


Data Sheet N1065, Rev. A

10TQ035/S 10TQ040/S 10TQ045/S

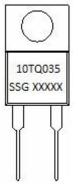


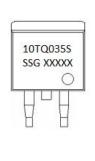
Ratings and Characteristics Curves





Marking Diagram

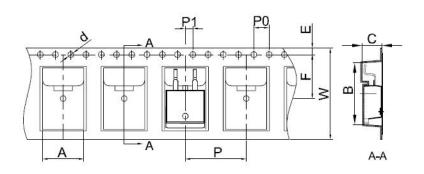




Where XX	XXX is YYWWL
10 TQ 35/40/45 S SSG YY WW L	= Forward Current (10A) = Device Type = Reverse Voltage (35/40/45V) = Package type = SSG = SSG = Year = Week = Lot Number
Cautions:	Molding resin

Epoxy resin UL:94V-0

Carrier Tape Specification D²PAK



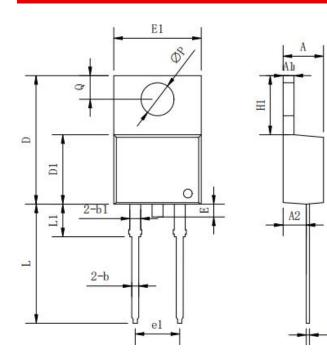
Symbol	Millimeters		
	Min.	Max.	
А	10.70	10.90	
В	16.03	16.23	
С	5.11	5.31	
d	1.45	1.65	
E	1.65	1.85	
F	11.40	11.60	
P0	3.90	4.10	
Р	15.90	16.10	
P1	1.90	2.10	
W	23.90	24.30	

10TQ035/S 10TQ040/S 10TQ045/S



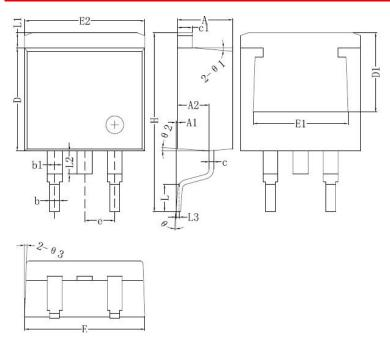


Mechanical Dimensions TO-220AC



Symbol	Dimensions in millimeters		
	Min.	Typical	Max.
А	3.56	-	4.83
A1	0.51	-	1.4
A2	2.03	-	2.92
b	0.38	-	1.02
b1	1.14	-	1.78
С	0.31	-	0.61
D	14.22	-	16.51
D1	8.38	-	9.42
E	-	_	1.78
E1	9.65	10.16	10.67
e1	-	5.08	-
H1	5.84	-	6.86
L	12.7	-	14.73
L1	-	-	6.35
ΦP	-	3.56	-
Q	2.54	-	3.43

Mechanical Dimensions D²PAK



Symbol	Dimensions in millimeters		
Symbol	Min.	Max.	
А	4.06	4.83	
A1	0	0.26	
b	0.51	0.99	
b1	1.14	1.78	
С	0.31	0.74	
c1	1.14	1.65	
D	8.38	9.65	
D1	6.4		
E1	6.22		
E2	9.65	10.67	
е	2.54BSC		
Н	14.6	15.88	
L	1.78	2.8	
L1	-	1.68	
L2	-	2.2	
L3	0.255BSC		
Θ	0	8°	

• China - Germany - Korea - Singapore - United States •

С

http://www.smc-diodes.com - sales@ smc-diodes.com •

10TQ035/S 10TQ040/S 10TQ045/S









DISCLAIMER:

1- The information given herein, including the specifications and dimensions, is subject to change without prior notice to improve product characteristics. Before ordering, purchasers are advised to contact the SMC Diode Solutions sales department for the latest version of the datasheet(s).

2- In cases where extremely high reliability is required (such as use in nuclear power control, aerospace and aviation, traffic equipment, medical equipment, and safety equipment), safety should be ensured by using semiconductor devices that feature assured safety or by means of users' fail-safe precautions or other arrangement.

3- In no event shall SMC Diode Solutions be liable for any damages that may result from an accident or any other cause during operation of the user's units according to the datasheet(s). SMC Diode Solution assumes no responsibility for any intellectual property claims or any other problems that may result from applications of information, products or circuits described in the datasheets.

4- In no event shall SMC Diode Solutions be liable for any failure in a semiconductor device or any secondary damage resulting from use at a value exceeding the absolute maximum rating.

5- No license is granted by the datasheet(s) under any patents or other rights of any third party or SMC Diode Solutions.

6- The datasheet(s) may not be reproduced or duplicated, in any form, in whole or part, without the expressed written permission of SMC Diode Solutions.

7- The products (technologies) described in the datasheet(s) are not to be provided to any party whose purpose in their application will hinder maintenance of international peace and safety nor are they to be applied to that purpose by their direct purchasers or any third party. When exporting these products (technologies), the necessary procedures are to be taken in accordance with related laws and regulations..

http://www.smc-diodes.com - sales@ smc-diodes.com -