


## 40CPQ050 40CPQ060

Technical Data Data Sheet N0696, Rev. A

RoHS 🗭

# 40CPQ050/40CPQ060 SCHOTTKY RECTIFIER



# Features

- 150 °C T<sub>J</sub> operation
- Low forward voltage drop
- High purity, high temperature epoxy encapsulation for enhanced mechanical strength and moisture resistance
- High frequency operation
- Guard ring for enhanced ruggedness and long term reliability
- Terminals finish: Tin Lead-free plated
- This is a Pb Free Device
- All SMC parts are traceable to the wafer lot
- Additional testing can be offered upon request

#### **Applications**

- Switching power supply
- Converters
- Free-Wheeling diodes
- Reverse battery protection

### **Circuit Diagram**



#### Maximum Ratings@Tc=25°C unless otherwise specified

Characteristics	Symbol	Condition	Max.	Units
Peak Repetitive Reverse Voltage Working Peak Reverse Voltage DC Blocking Voltage	V <sub>RRM</sub> V <sub>RWM</sub> V <sub>R</sub>	-	50(40CPQ050) 60(40CPQ060)	V
Average Rectified Forward Current	I <sub>F (AV)</sub>	50% duty cycle @Tc=145°C, rectangular wave form	20(Per Leg) 40(Per Device)	А
Peak One Cycle Non-Repetitive Surge Current(Per Leg)	IFSM	8.3ms, Half Sine pulse	380	А

#### **Electrical Characteristics:**

Characteristics	Symbol	Condition	Тур.	Max.	Units
Forward Voltage Drop (Per Leg)*	V <sub>F1</sub>	@ 20A, Pulse, TJ = 25 °C @ 40A, Pulse, TJ = 25 °C	0.52 0.65	0.53 0.68	V
	V <sub>F2</sub>	@ 20A, Pulse, TJ = 125 °C @ 40A, Pulse, TJ = 125 °C	0.47 0.63	0.49 0.64	V
Reverse Current (Per Leg)*	I <sub>R1</sub>	$@V_R = rated V_R$ T <sub>J</sub> = 25 °C	0.09	1.0	mA
	I <sub>R2</sub>	$@V_R = rated V_R$ T <sub>J</sub> = 125 °C	69	96	mA
Junction Capacitance(Per Leg)	Ст	@V <sub>R</sub> = 5V, T <sub>C</sub> = 25 °C f <sub>SIG</sub> = 1MHz	1252	1600	pF
Voltage Rate of Change	dv/dt	-	-	10,000	V/µs

 $^{*}\,$  Pulse width < 300  $\mu s,\,$  duty cycle < 2%

• China - Germany - Korea - Singapore - United States •

http://www.smc-diodes.com - sales@ smc-diodes.com •



Technical Data Data Sheet N0696, Rev. A

# Thermal-Mechanical Specifications:

Characteristics	Symbol	Condition	Specification	Units
Junction Temperature	TJ	-	-55 to +150	°C
Storage Temperature	T <sub>stg</sub>	-	-55 to +150	°C
Typical Thermal Resistance Junction to Case	R <sub>θJC</sub>	DC operation	1.25(per leg) 0.63(per device)	°C/W
Typical Thermal Resistance, case to Heat Sink	$R_{ hetacs}$	Mounting surface, smooth and greased	0.24	°C/W
Approximate Weight	wt	-	6.28	g
Case Style	TO-247AD			

### **Ratings and Characteristics Curves**

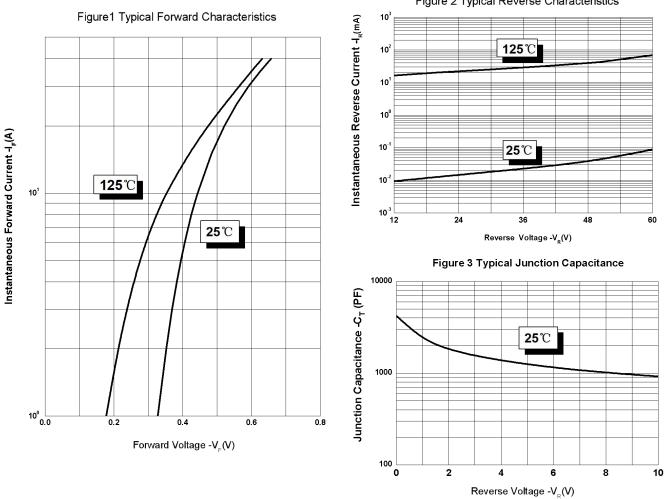


Figure 2 Typical Reverse Characteristics

China - Germany - Korea - Singapore - United States http://www.smc-diodes.com - sales@ smc-diodes.com -

# 40CPQ050 40CPQ060

RoHS 🗭

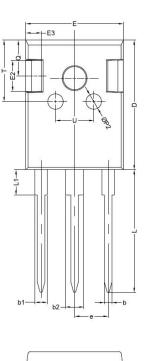


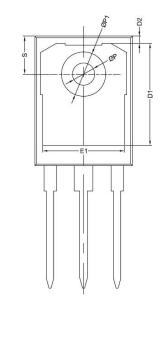
Data Sheet N0696, Rev. A

# 40CPQ050 40CPQ060

#### RoHS Pb

# **Mechanical Dimensions TO-247AD**





SYMPOL	Millimeters				
SYMBOL	MIN.	TYP.	MAX.		
А	4.80	5.00	5.20		
A1	2.20	2.41	2.61		
A2	1.90	2.00	2.10		
b	1.10	1.20	1.40		
b1	1.80	2.00	2.20		
b2	2.80	3.00	3.20		
С	0.50	0.60	0.75		
D	20.30	21.00	21.20		
D1		16.55			
D2		1.20			
D2 E	15.45	15.80	16.00		
E1		13.30			
E2		5.00			
E3		2.50			
е		5.44			
L	19.42	19.92	20.70		
L1		4.13			
Р	3.50	3.60	3.70		
P1	7.1		7.40		
P2		2.50			
Q S		5.80			
S	6.05	6.15	6.25		
Т		10.00			
U		6.20			

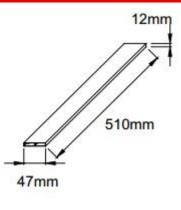
# \_

#### **Ordering Information:**


A1-

Device	Package	Shipping
40CPQ050(060)	TO-247AD(Pb-Free)	25pcs / tube

### **Tube Specification**



### **Marking Diagram**



Where XXXXX is YYWWL

40

С PQ

050

SSG YΥ

ww

L

- = Forward Current (40A)
- = Configuration = Device Type = Reverse Voltage (50V)
  - = SSG = Year
  - = Week
  - = Lot Number

Cautions: Molding resin Epoxy resin UL:94V-0

- China Germany Korea Singapore United States
  - http://www.smc-diodes.com sales@ smc-diodes.com •



#### Technical Data Data Sheet N0696, Rev. A





#### DISCLAIMER:

1- The information given herein, including the specifications and dimensions, is subject to change without prior notice to improve product characteristics. Before ordering, purchasers are advised to contact the SMC Diode Solutions sales department for the latest version of the datasheet(s).

2- In cases where extremely high reliability is required (such as use in nuclear power control, aerospace and aviation, traffic equipment, medical equipment, and safety equipment), safety should be ensured by using semiconductor devices that feature assured safety or by means of users' fail-safe precautions or other arrangement.

3- In no event shall SMC Diode Solutions be liable for any damages that may result from an accident or any other cause during operation of the user's units according to the datasheet(s). SMC Diode Solution assumes no responsibility for any intellectual property claims or any other problems that may result from applications of information, products or circuits described in the datasheets.
 4- In no event shall SMC Diode Solutions be liable for any failure in a semiconductor device or any secondary damage resulting from use

at a value exceeding the absolute maximum rating.

5- No license is granted by the datasheet(s) under any patents or other rights of any third party or SMC Diode Solutions.
6- The datasheet(s) may not be reproduced or duplicated, in any form, in whole or part, without the expressed written permission of SMC Diode Solutions.

7- The products (technologies) described in the datasheet(s) are not to be provided to any party whose purpose in their application will hinder maintenance of international peace and safety nor are they to be applied to that purpose by their direct purchasers or any third party. When exporting these products (technologies), the necessary procedures are to be taken in accordance with related laws and regulations..