


SBRF1545CT

Technical Data Data Sheet N0902, Rev. B



SBRF1545CT SCHOTTKY RECTIFIER



Features

- 150°C T_J operation
- Center tap configuration
- Low forward voltage drop
- High purity, high temperature epoxy encapsulation for enhanced mechanical strength and moisture resistance
- High frequency operation
- Guard ring for enhanced ruggedness and long term reliability
- This is a Pb Free Device
- All SMC parts are traceable to the wafer lot
- Additional testing can be offered upon request

Applications

- Switching power supply
- Converters
- Free-Wheeling diodes
- Reverse battery protection

Maximum Ratings:

Characteristics	Symbol	Condition	Max.	Units
Peak Repetitive Reverse Voltage Working Peak Reverse Voltage	V _{RRM} V _{RWM}	-	45	V
DC Blocking Voltage	V _R			L
Average Rectified Forward Current	I _{F (AV)}	50% duty cycle @Tc=105°C, rectangular wave form	7.5(Per Leg) 15(Per Device)	A
Peak One Cycle Non-Repetitive Surge Current(Per Leg)	I _{FSM}	8.3ms, Half Sine pulse	180	А

Electrical Characteristics:

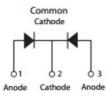
Characteristics	Symbol	Condition	Тур.	Max.	Units
Forward Voltage Drop	V _{F1}	@7.5A, Pulse, T _J = 25 °C	0.69	0.72	V
(Per Leg)*	V _{F2}	@7.5A, Pulse, T _J = 125 °C	0.59	0.64	V
Reverse Current at DC condition	I _{R1}	$@V_R = rated V_{R,} T_J = 25 \ ^{\circ}C$	0.01	1	mA
(Per Leg)*	I _{R2}	@V _R = rated V _R , T _J = 125 °C	8	30	mA
Junction Capacitance(Per Leg)	CT	C_T @V _R = 5V, T _C = 25 °C, f _{SIG} = 1MHz		400	рF
Series Inductance(Per Leg)	Ls	Measured lead to lead 5 mm from package body		-	nH
Voltage Rate of Change	dv/dt	-	-	10,000	V/μs
RSM Isolation Voltage (t = 1.0 second, R. H. < =30%, $T_A = 25 \text{ °C}$)	V _{ISO}	Clip mounting, the epoxy body away from the heatsink edge by more than 0.110" along the lead direction.	-	4500	V
		Clip mounting, the epoxy body is inside the heatsink.	-	3500	
		Screw mounting, the epoxy body is inside the heatsink.	-	1500	

* Pulse width < 300 μs, duty cycle < 2%

• China - Germany - Korea - Singapore - United States •

http://www.smc-diodes.com - sales@ smc-diodes.com -

Circuit Diagram





Data Sheet N0902, Rev. B

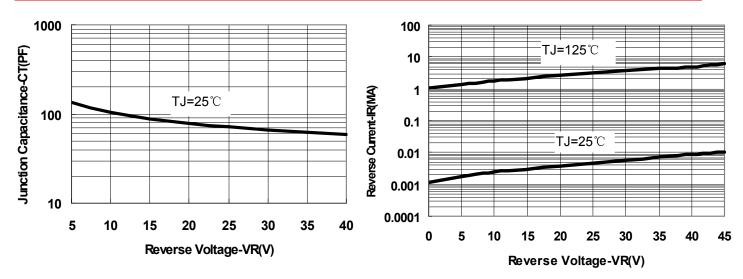
SBRF1545CT

RoHS 🗭

Thermal-Mechanical Specifications:

Characteristics	Symbol	Condition	Specification	Units
Junction Temperature	TJ	-	-55 to +150	°C
Storage Temperature	T _{stg}	-	-55 to +150	°C
Typical Thermal Resistance Junction to Case	R _{θJC}	DC operation	3.5	°C/W
Approximate Weight	wt	-	2	g
Case Style	ITO-220AB			

Ratings and Characteristics Curves







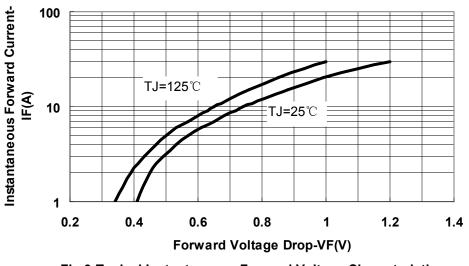


Fig.3-Typical Instantaneous Forward Voltage Characteristics

- China Germany Korea Singapore United States •
- http://www.smc-diodes.com sales@ smc-diodes.com -

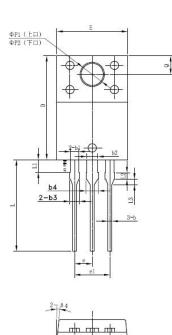


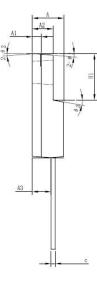
SBRF1545CT

Technical Data Data Sheet N0902, Rev. B



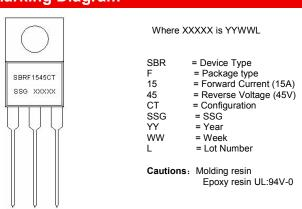
Mechanical Dimensions ITO-220AB





SYMBOL	Millimeters				
STWBOL	MIN.	TYP.	MAX.		
A	4.30	4.50	4.70		
A1	1.10	1.30	1.50		
A2	2.80	3.00	3.20		
A3	2.50	2.70	2.90		
b	0.50	0.60	0.75		
b1	1.10	1.20	1.35		
b2	1.50	1.60	1.75		
b3	1.20	1.30	1.45		
b4	1.60	1.70	1.85		
С	0.50	0.60	0.75		
D	14.80	15.00	15.20		
E	9.96	10.16	10.36		
е		2.55			
e1		5.10			
H1	6.50	6.70	6.90		
L	12.70	13.20	13.70		
L1	1.60	1.80	2.00		
L2	0.80	1.00	1.20		
L3	0.60	0.80	1.00		
ΦΡ1(上口)	3.30	3.50	3.70		
ΦΡ2 (下口)	2.99	3.19	3.39		
Q	2.50	2.70	2.90		
Θ1		5°			
Θ2		4°			
Θ3		10°			
Θ4		5°			
Θ5		5°			

Marking Diagram



Ordering Information

32mm

Tube Specification

7mm

530mm

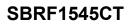
Device	Package	Shipping
MBRF1545CT	ITO-220AB (Pb-Free)	50 pcs/ tube

For information on tape and reel specifications, including part orientation and tape sizes, please refer to our tape and reel packaging specification.

- China Germany Korea Singapore United States
 - http://www.smc-diodes.com sales@ smc-diodes.com •



Technical Data Data Sheet N0902, Rev. B





DISCLAIMER:

1- The information given herein, including the specifications and dimensions, is subject to change without prior notice to improve product characteristics. Before ordering, purchasers are advised to contact the SMC - Sangdest Microelectronics (Nanjing) Co., Ltd sales department for the latest version of the datasheet(s).

2- In cases where extremely high reliability is required (such as use in nuclear power control, aerospace and aviation, traffic equipment, medical equipment, and safety equipment), safety should be ensured by using semiconductor devices that feature assured safety or by means of users' fail-safe precautions or other arrangement.

3- In no event shall SMC - Sangdest Microelectronics (Nanjing) Co., Ltd be liable for any damages that may result from an accident or any other cause during operation of the user's units according to the datasheet(s). SMC - Sangdest Microelectronics (Nanjing) Co., Ltd assumes no responsibility for any intellectual property claims or any other problems that may result from applications of information, products or circuits described in the datasheets.

4- In no event shall SMC - Sangdest Microelectronics (Nanjing) Co., Ltd be liable for any failure in a semiconductor device or any secondary damage resulting from use at a value exceeding the absolute maximum rating.

5- No license is granted by the datasheet(s) under any patents or other rights of any third party or SMC - Sangdest Microelectronics (Nanjing) Co., Ltd.

6- The datasheet(s) may not be reproduced or duplicated, in any form, in whole or part, without the expressed written permission of SMC - Sangdest Microelectronics (Nanjing) Co., Ltd.

7- The products (technologies) described in the datasheet(s) are not to be provided to any party whose purpose in their application will hinder maintenance of international peace and safety nor are they to be applied to that purpose by their direct purchasers or any third party. When exporting these products (technologies), the necessary procedures are to be taken in accordance with related laws and regulations.

http://www.smc-diodes.com - sales@ smc-diodes.com -